First report of twinning in the loggerhead sea turtle (*Caretta caretta*) from Ponta do Ouro, southern Mozambique

Cristina M.M. Louro¹ & Marcos A.M. Pereira²

¹ Centro Terra Viva (CTV). Maputo, Mozambique. Email: <u>cristinammlouro@gmail.com</u>
² Associação para Investigação Costeira e Marinha (AICM). Maputo, Mozambique.

Email: marcospereira@gmx.net

Although widely reported, twinning in reptiles, and indeed in sea turtles is a rare event (Dodd, 1988; Hartdegen & Bayless, 1999; Tucker & Janzen, 1997). Twinning in *Caretta caretta* has previously been reported in the United States, Japan and Australia (reviewed by Dodd, 1988), and Cyprus and Turkey (Kaska *et al.*, 2000).

In this note, we describe what it is believed to be the first reported case in the Western Indian Ocean (WIO) region and possibly in Africa, of twinning in the loggerhead sea turtle (*Caretta caretta*). As part of a collaborative and concerted effort of various partners in southern Mozambique, more

specifically between Ponta do Ouro and Cabo de Santa Maria (Figure 1), a nesting monitoring programme was implemented during the 2007/08 nesting season (Videira *et al.*, 2008).

On 8 February 2008, an unhatched egg with twin fully developed embryos was discovered at Ponta do Ouro (26°50.9S & 32°53.6E). A total of 9 unhatched eggs were also found, along with 1 dead hatchling, 1 pipped egg (dead) and 2 live hatchlings were also observed. A total of 72 eggs hatched successfully. The twin embryos were initially frozen and after measurements preserved in 96% ethanol.

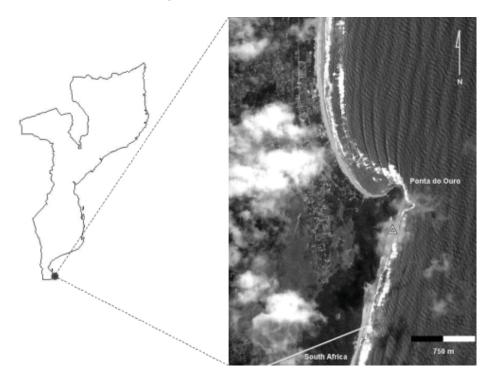




Figure 1: Schematic map of southern Mozambique, showing location of the nest where the twin loggerhead embryos were found (Δ) .

Source: Satellite image adapted from GoogleEarth.

January, 2009





В.

Figure 2: Photographs showing the larger embryo (A) with five pairs of lateral and five central scutes and the smaller embryo (B) with four central scutes and six pairs of lateral scutes. Photos: Marcos A.M. Pereira.

The embryos shared a common yolk sac. They differed substantially in size with the larger one measuring 41 mm curved carapace length and 37 mm curved carapace width. The smaller embryo measured 34 mm curved carapace length and 31 mm curved carapace width. The embryos also differed in the number of scutes. The smaller embryo had 6 pairs of lateral scutes and 4 central scutes (Figure 2A), while the larger had 5 pairs of lateral scutes and 5 central scutes (Figure 2B).

The causes of twinning in marine turtles are not yet well understood. Low temperatures have been suggested, but other environmental or genetic factors could also be involved (reviewed by Dodd, 1988). While twinning in loggerhead turtles seems to be more frequent than it is reported, we urge other researchers, especially in the WIO region, to pay more attention and report it in the literature. This could lead to possible comparisons between regions and research on the causes of this intriguing phenomenon.

Acknowledgements: Thanks are due to Angie Gullan and Kym Collins for donating the specimens. WWF Mozambique and Matthew Prophet (Maputo Special Reserve Marine Component) provided overall support to the monitoring programme during the 2007/08 season.

Literature Cited

Dodd, C.K, Jr. 1988. *Synopsis of the biological data on the loggerhead sea turtle Caretta caretta (Linnaeus 1758*). U.S. Fish Wildlife Service Biological Report 88 (14). 110 pp.

Hartdegen, R.W. & M.K. Bayless. 1999. Twinning in lizards. *Herpetological Review* 30: 141.

Kaska, Y., R. Downie & R.W. Furness. 2000. Abnormal development in sea turtle embryos. In: Abreu-Grobois, F. A., R. Briseño-Dueñas, R. Márquez & L. Sarti, comp). *Proceedings of the Eighteenth International Sea*

Turtle Symposium, U.S. Dep. Commer. NOAA Tech. Memo. NMFS-SEFSC-436, pp. 271-272.

Tucker, J.K. & F.J. Janzen. 1997. Incidence of twinning in turtles. *Copeia* 1997 (1): 166-173.

Videira, E.J.S., M.A.M. Pereira, C.M.M. Louro & D.A. Narane. 2008. *Monitoring, tagging and conservation of marine turtles in Mozambique: historical data and annual report 2007/08*. Mozambique Marine Turtle Working Group (GTT), Maputo. 85 pp.

January, 2009 2